







AQ7280 Series Optical Time Domain Reflectometer In 2002, Yokogawa became a leading supplier of optical test and measurement solutions following the acquisition of Ando Electric. Today, with over 30 years of experience in optoelectronic technology and real world lab and field testing, Yokogawa is justifiably qualified to deliver field test equipment solutions with the world renowned quality and exceptional performance expected from an industry pioneer.

Responding to the growing needs for reliable and ease-of-use field test instruments for installation and maintenance of fiber optic networks, Yokogawa AQ7280 Optical Time Domain Ref ectometer (OTDR) is designed to empower field technicians to make fast and precise measurements with confidence.

The AQ7280 satisfies a broad range of test and measurement needs in analyzing optical networks from access to core.

The AQ7280 OTDR delivers:

**RELIABILITY** – Robust design for operating under harsh field conditions. Proven operating system assuring stability, prompt response, and superior protection against software virus attacks.

**EASE-OF-USE** – Dual operation mode by multitouch touchscreen and hard-key buttons. Fully automatic measurement and easy-to-read analysis reports through new software applications.

**SPEED** – Lightning startup time. Multi-tasking operation to enhance productivity. Immediate reporting via wireless connectivity.





# 30+ years of OTDR expertise

1915 YOKOGAWA founded

1933 **ANDO** founded

First OTDR 1981 AQ-1702



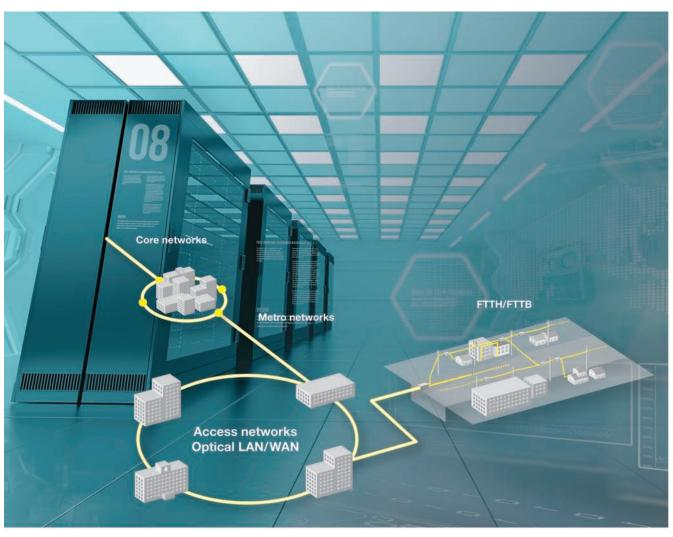
2002 Yokogawa acquired ANDO

Compact OTDR AQ1200 2010



Latest OTDR 2014 AQ7280





Key Features AQ7280

# Fast, Friendly Functionality... all at your Fingertips!

# **Multi-tasking**

**Enhancing productivity** 

Managed by a highly efficient operating system, multiple functions can work simultaneously.

Now, users can perform OTDR measurements on a particular fiber core while simultaneously checking the power level and connector surface quality on others.



# **Dual-operation Mode**

Touch screen and hard-key buttons

Tap, swipe, pinch or press. Choose between the high resolution 8.4-inch multi-touch capacitive touchscreen or the robust hard-key buttons in any combination desired. OTDR operations have never been easier!



<10 sec.

# **Lightning Startup Time**

Under 10 seconds!

Thanks to the latest high speed hardware and a highly efficient operating system, the AQ7280 starts up from completely OFF to measurement ready in seconds. It's always ready when you are!

# **Smart Mapper**

Single button measurement. Comprehensive network characterization. Easy to read report

Measurement acquisitions with multiple pulse widths and smart-algorithm enable users to detect and comprehensively characterize network events by pressing one single button.

Simple, icon-based map view for easy interpretation of network events. Immediate PASS/FAIL judgment based on user-defined thresholds.

Easily toggled trace view for manual supplementary analysis.

(Available when /SMP option is selected.)



#### **Multi-Fiber Measurement**

Database view. Organized. Quick preview of network characteristics

OTDR-based application in a database view. Guiding users in tracking multi fibers measurements in sequence.

OTDR trace, power level and connector surface image of a particular fiber core are organized as one group. With PASS/FAIL judgment, fiber core performance is easily characterized.



#### 5 **Wireless Connectivity**

#### Remote control. Remote data transfer

Control the OTDR remotely using Windows™ operating system devices via wireless router connection technology. Transfer measurements results from the OTDR to Windows™ operating system devices via FlashAir™ technology. Send the results/reports by email/file transfer software for immediate reporting.



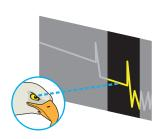
### **Eagle Eye**

#### Hunt down your breakpoint precisely and promptly

Enabling highest possible sampling resolution in a long distance measurement range, distance offset error is reduced.

With a relatively small distance offset error, users are able to pinpoint the actual break location in high distance accuracy.

Faster location identification, faster repair time.



# **15 Hours Battery Operation**

Just keeps on going



Imagine working an entire work shift at your remote work site without worrying about running out of battery power. The AQ7280's powerful Li-lon battery will last for an amazing 15 hours under the

Telcordia standard conditions and 10 hours even with the laser continuously turned on!

## **Modularity**

#### Full range of selections

9 OTDR units ranging from single mode to multi mode, from low dynamic range to ultra-high dynamic range, and 2 wavelengths to 4 wavelengths.

Selection of power sensor, light source, visible light source and fiber inspection probe for instrument's customization based on users' needs.



# **Connector Quality Assurance**

Zoomed in, checked out, all fixed up

Using high-performance Lightel™ fiber inspection probe, fiber connector surface is visualized for inspection of scratches and dirt.

Reducing 90% of fiber cable problem.




Functions AQ7280

# Valuable functions for easily troubleshooting network issues

# **PDF** Reporting

Built-in post-processing software for generating OTDR reports in PDF format. Flexible configuration of report template to meet users' report requirements.

Using AQ7280 Wireless Connectivity, the PDF reports can be transferred through internet for immediate reporting.



# Intermittent Connection Monitoring

Under cold weather conditions, fiber network connectivity can be interrupted intermittently due to bending/loose connections events.

Identifying such intermittent interruption requires periodic monitoring and advanced analysis algorithm.

The OTDR Schedule Measurement function is useful to monitor a particular fiber core based on user-defined measurement period and interval.

Measurement results are compared with a reference trace and analyzed for any discrepancies. Based on user-defined loss threshold, discrepancy at a particular distance is identified and the occurrence time is recorded. (Available when /MNT option is selected.)



# **Macro Bending Detector**

Thanks to the OTDR advanced analysis function and macro bend characteristic, users can immediately identify and locate macro bend events along fiber network. Multi-wavelengths traces are acquired on same fiber, compared and analyzed automatically in a single-button operation.

When loss difference of a same location event at different wavelengths is more than user's defined threshold, the macro bend is detected!

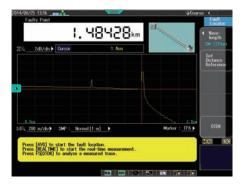


#### **Fault Locator**

OTDR-based application for simply identifying fiber break location.

Adaptive, smart-algorithm based on selected network architectures, such as point-to-point or PON network topology.

Simple view of distance information for easy interpretation. Easily toggled trace view for additional detail analysis.



#### 7 **PON Optimized**

Excellent hardware performance and advanced analysis algorithm, enables the AQ7280\* to accurately characterize Passive Optical Network (PON) through high-port-count splitters (up to 1 × 128).

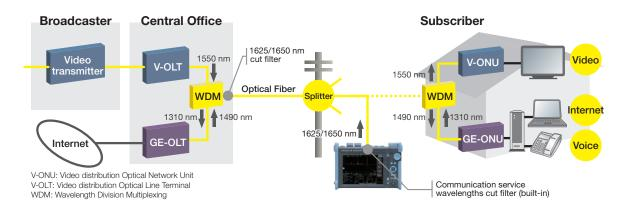
PON mode assists beginner/expert users in simply configuring OTDR measurement settings based on PON topology information for optimal results. Short event dead zone and high sampling resolution enable users to detect near-end location of connectors that are as close as 0.5 meters (<20 inches).

With the built-in optical cut filter and dedicated measurement port, the AQ7283F module is capable to measure live PON for maintenance purpose.

\*Available in selected AQ7280 modules.







# **Multi-language Support**



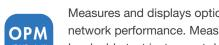
Wide selection of display languages to assist users in operating the AQ7280 in their

Available languages including but not limited to Chinese, Czech, Dutch, English, Finnish, French, German, Italian, Norwegian, Polish, Portuguese, Spanish, Swedish, and Turkish.

Options AQ7280

# Invaluable options supporting installation and maintenance works

# **Optical Power Meter & Checker**



Measures and displays optical power of a light source as an absolute/relative value for testing transmitter/ network performance. Measurement results can be saved for reference purpose.

Invaluable test instrument during installation and maintenance.

Calibrated and selectable wavelength setting. Single-mode and Multi-mode measurement ready. Continuous wave and modulated wave detection capability.



Two selections of optical power sensor are available, which are optical power meter and optical power checker\*, different on the specs and functions.

\*Available in selected OTDR units as an option.

# Optical Light Source\*



Outputs a stable, continuous wave of light for measuring end-to-end attenuation accurately when paired with Optical Power Sensor. Modulated light function at 270 Hz/1 kHz/2 kHz is also available for fiber identification or continuity check purpose on a live fiber network.

\*Available in selected OTDR units as an option.

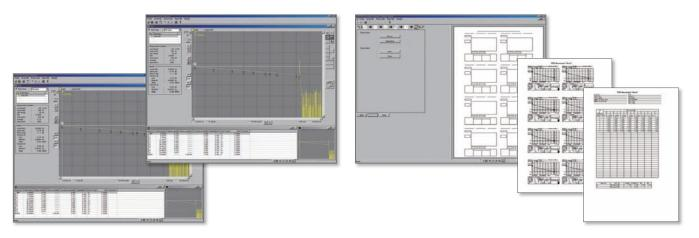
# **Visible Light Source**



Visible, continuous/modulated red light laser. Invaluable test instrument for checking continuity of patchcords, launch fibers, or short fiber trunks. Breaks and bendings in fiber can be identified visually as the visible light exits the fiber on such fault events.


### **AQ7932 Emulation Software**

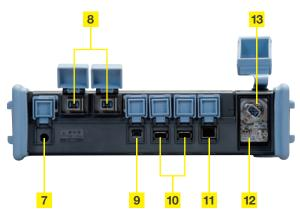
Powerful post-processing software. Analyzing/editing trace data on a PC. The Report Creation Wizard function provides a step-by-step guidance for users in generating comprehensive reports in a printable format and Excel format.

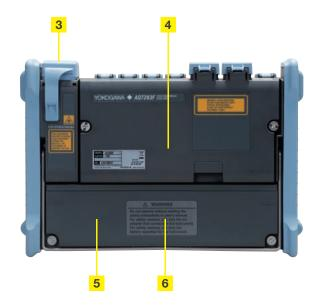


9

# **Design and Selection Guide**







- 1 Multi-touch touchscreen
- 2 Hard-key buttons
- 3 OPM, VLS module
- 4 OTDR unit
- 5 Battery (inside)
- 6 SD card slot (inside)
- 7 DC power input

- 8 OTDR, OLS port
- 9 USB 2.0 mini port
- 10 USB 2.0 port
- 11 Ethernet port
- 12 VLS port
- 13 OPM port

NOTE: Certain functions and ports may be optional. Please refer to the specifications section for details.

OTDR	Nivershous	Dynamic range (dB)					Test application		n	Fiber network						
	Number of	SM	SM	SM	SM	SM	MM	MM		Mainte	enance					ММ
unit	unit wavelength 1310 1	1490 (nm)	1550   1625   1650   850   1300   (nm) (nm) (nm) (nm) (nm)	Installation	Dark	Live	Core	Metro	Access	PON	fiber					
AQ7282A	2	38		36					•	•				•	•	
AQ7283A	2	42		40					•	•			•	•	•	
AQ7284A	2	46		45					•	•		•	•	•	•	
AQ7285A	2	50		50					•	•		•	•	•	•	
AQ7283F	3	42		40		40*1			•	•	•		•	•	•	
AQ7283H	3	42		40	39				•	•	O*2		•	•	•	
AQ7284H	3	46		45	44				•	•	O*2	•	•	•	•	
AQ7283K	4	42	38	40	40				•	•	O*2		•	•	•	
AQ7282M	2						25	27	•	•						•

<sup>\*1</sup> Port2, Built-in filter \*2 Using an external filter

# **Specifications**

## AQ7280 OTDR Mainframe

Items		Specifications				
Display*1		8.4-inch color TFT LCD (Resolution: 800 × 600, Multi-touch capacitive touchscreen)				
Electrical interface	9	Unit interface × 1, Module interface × 1, USB 2.0 × 3 (TYPE A × 2, TYPE B (mini) × 1) <sup>2</sup> , Ethernet (10/100BASE-T, Option) × 1, SD card slot × 1				
Remote control		USB TYPE B (mini), Ethernet (TCP/IP)				
Data storage	Storage	nternal storage: 1000 waveforms, External storage: USB memory, SD card				
	File format	Write: SOR, CSV, SET, BMP, JPG, CFG, PDF, Read: SOR, SET				
Dimensions		Approx. 287 mm (W) $\times$ 210 mm (H) $\times$ 80 mm (D) (excluding projections)				
Weight		Approx. 2.2 kg (including internal battery and protectors, excluding OTDR unit and options)				
OTDR functions	Minimum readout resolution	Horizontal axis: 1 cm, Vertical axis: 0.001 dB				
	Group refractive index	1.30000 to 1.79999 (in 0.00001 steps)				
	Distance unit	km, mile, kf				
	Measurement	Distance, Loss, Return loss, and Return loss between two arbitrary points				
	Analysis	Multi Trace Analysis, Two-Way Trace Analysis, Difference Trace Analysis, Section Analysis, Macro Bending Analysis				
	Other functions	Multi Fiber Project, Fault Locator, Work Completion Notice, File report, Auto event search, Pass/Fail judgment, Schedule Measurei (Option), Smart Mapper (Option)				

<sup>11</sup> The LCD may contain some pixels that are always ON or OFF (0.002% or fewer of all displayed pixels including RGB), but this is not indicative of a general malfunction.
2 USB TYPE A is for external memory, external printer, and fiber inspection probe. USB TYPE B (mini) is for remote control and internal storage access with a PC.

#### **OTDR** units

Items	Specifications							
Model	AQ7282A	AQ7283A	AQ7284A	AQ7285A				
Wavelength (nm)	1310 ±25/1550 ±25							
Number of optical port	1							
Applicable fiber	SM (ITU-T G.652)							
Distance range (km)	0.2, 0.5, 1, 2, 5, 10, 2	0, 30, 50, 100, 200, 300,	400, 512					
Pulse width (ns)	3, 10, 20, 30, 50, 100	, 200, 300, 500, 1000, 20	000, 5000, 10000, 20000					
Sampling resolution	Min. 2 cm	n. 2 cm						
Number of sampling points	Max. 256000	ax. 256000						
Distance measurement accuracy	±(0.75 m + Measuren	nent distance $\times$ 2 $\times$ 10 <sup>-5</sup> +	Sampling resolution)					
Event dead zone <sup>-3</sup> (m)	0.6			0.5				
Attenuation dead zone <sup>*4</sup> (m)	3.5/4							
Dynamic range <sup>*5</sup> (dB)	38/36	42/40	46/45	50/50				
Loss measurement accuracy*8	±0.03 dB/dB							
Return loss measurement accuracy	±2 dB							
Optical connector	Universal Adapter SC	, FC, LC, and SC Angled-	PC					
Laser class	Class 1M		Class 1M (1550 nm)	Class 1M (1550 nm), Class 3R (1310 nm)				
Maximum optical pulse output power	-							
Dimensions	Approx. 211 mm (W)	× 110 mm (H) × 32 mm (E	) (excluding projections)					
Weight	Approx. 420 g							

Items	Specifications								
Model	AQ7283F	AQ7283H	AQ7284H	AQ7283K	AQ7282M				
Wavelength (nm)	1310 ±25/1550 ±25, 1650 ±5°6 ±10°7	1310 ±25/1550 ±25/1625	±25	1310 ±25/1490 ±25 /1550 ±25/1625 ±25	850 ±30/1300 ±30				
Number of optical port	2 (Port 2: 1650 nm with filter)	1							
Applicable fiber	SM (ITU-T G.652)				GI50, GI62.5				
Distance range (km)	0.2, 0.5, 1, 2, 5, 10, 20, 30, 50, 1	0.2, 0.5, 1, 2, 5, 10, 20, 30, 50, 100							
Pulse width (ns)	3, 10, 20, 30, 50, 100, 200, 300,	3, 10, 20, 30, 50, 100, 200, 300, 500, 1000, 2000°9, 5000°9							
Sampling resolution	Min. 2 cm	din. 2 cm							
Number of sampling points	Max. 256000	Max. 256000							
Distance measurement accuracy	±(0.75 m + Measurement distanc	e × 2 × 10 <sup>-5</sup> + Sampling res	olution)						
Event dead zone <sup>-3</sup> (m)	0.6				0.6*10				
Attenuation dead zone <sup>-4</sup> (m)	3.5/4, 4	3.5/4/4		3.5/4/4/4	4/5*10				
Dynamic range <sup>*5</sup> (dB)	42/40, 40	42/40/39	46/45/44	42/38/40/40	25/27*11				
Loss measurement accuracy*8	±0.03 dB/dB								
Return loss measurement accuracy	±2 dB								
Optical connector	Universal Adapter SC, FC, LC, an	d SC Angled-PC			Universal Adapter SC, FC, LC				
Laser class	Class 1M		Class 1M (1550/1625 nm), Class 3R (1310 nm)	Class 1M (1490/1550/1625 nm), Class 3R (1310 nm)	Class 1M (1300 nm), Class 3R (850 nm)				
Maximum optical pulse output power	+15 dBm (1650 nm)	-							
Dimensions	Approx. 211 mm (W) × 110 mm (I	H) × 32 mm (D) (excluding p	rojections)						
Weight	Approx. 420 g								

Pulse width: 3 ns, Return loss: ≥55 dB, Group refractive index: 1.5, at 1.5 dB below the unsaturated peak level, Typical

'4 Pulse width: 10 ns, Return loss: ≥55 dB, Group refractive index: 1.5, at a point where the backscatter level is within ±0.5 dB of the normal level, Typical

'5 Pulse width: 20000 ns, Measurement time: 3 minutes, SNR=1, Typical, Decrease by 0.5 dB with an angled-PC connector, Decrease by 0.5 dB with /SLS option for AQ7284A, AQ7285A and AQ7284H.

<sup>\*6</sup> At 20 dB below the spectral peak of pulsed optical output, at 23°C, after warm-up of 30 minutes
\*7 At 60 dB below the spectral peak of pulsed optical output, at 23°C, after warm-up of 30 minutes
\*8 For a loss 1 dB or less, the accuracy is ±0.05 dB.
\*9 1300 nm only
\*10 Return loss condition changes to ≥40 dB.
\*11 Pulse width: 500 ns (850 nm)/1000 ns (1300 nm), Measurement time: 3 minutes, SNR=1, Gl50, Typical

# Optional functions for OTDR units Items | Specification

Items		Specifications			
Model		AQ7282A	AQ7283A	AQ7284A	AQ7285A
Power Checker	Wavelength setting	1310/1490/1550/1625/1650 nm			
(/PC)	Power range*12	-50 to -10 dBm			
	Measurement accuracy 13	±0.5 dB			
	Optical input port	OTDR port			
Stabilized Light	Wavelength (nm)	1310 ±25/1550 ±25			
Source	Optical output power	-3 dBm ±1 dB			
(/SLS)	Output power stability*14 (dB)	±0.05			
	Modulation mode	CW, 270 Hz, 1 kHz, 2 kHz			
	Optical output port	OTDR port			
	Laser class	Class 1M			
Items		Specifications			
Model		AQ7283F	AQ7283H	AQ7284H	AQ7283K
Power Checker	Wavelength setting	1310/1490/1550/1625/1650 nm			
(/PC)	Power range*12	-50 to −10 dBm			
Model Power Checker   W   /PC)   P	Measurement accuracy 13	±0.5 dB			
	Optical input port	OTDR port*15	OTDR port		
Stabilized Light Source	Wavelength (nm)	1310 ±25/1550 ±25, 1650 ±5*16 ±10*17	1310 ±25/1550 ±25/1625 ±25		1310 ±25/1490 ±25 /1550 ±25/1625 ±25
(/SLS)	Optical output power	-3 dBm ±1 dB			
	Output power stability 14 (dB)	±0.05/±0.05, ±0.15	±0.05/±0.05/±0.15		±0.05/±0.15/±0.05 /±0.15
	Modulation mode	CW, 270 Hz, 1 kHz, 2 kHz			
	Optical output port	OTDR port			
	Laser class	Class 1M			

Power Checker (/PC) and Stabilized Light Source (/SLS) are not available for AQ7282M.

\*12 CW, Safe maximum input power: 0 dBm (1 mW)

\*15 Not applicable to Port2

\*15 Not applicable to Port2

\*16 At 20 dB below the spectral peak of pulsed optical output, at 23°C, after warm-up of 30 minutes

\*14 Constant temperature, 5 minutes after warm-up of 5 minutes

\*17 At 60 dB below the spectral peak of pulsed optical output, at 23°C, after warm-up of 30 minutes

#### **OPM/VLS** modules

11

Items			Specifications							
Model			AQ2780 OPM	AQ2781 High Power OPM	AQ2780V OPM & VLS	AQ2781V High Power OPM & VLS	AQ4780 VLS			
Optical Power Meter	Wavelength set	ting		Simple mode: 850/1300/1310/1490/1550/1625/1650 nm, Detail mode: 800 to 1700 nm (1 nm steps), CWDM mode: 1270 to 1610 nm (20 nm steps)						
(OPM)	Power range	CW	+10 to -70 dBm	+27 to -50 dBm <sup>*18</sup>	+10 to -70 dBm	+27 to -50 dBm <sup>*18</sup>	_			
Model Optical Power Meter (OPM)  Note		CHOP	+7 to -70 dBm	+24 to -50 dBm <sup>*18</sup>	+7 to -70 dBm	+24 to -50 dBm <sup>*18</sup>	_			
	Noise level*19		0.5 nW (-63 dBm)	50 nW (-43 dBm)	0.5 nW (-63 dBm)	50 nW (-43 dBm)	_			
	Uncertainty*20		±5%				-			
	Readout resolution		0.01 dB							
	Level unit		Absolute: dBm, mW, μW, nW, Relative: dB							
	Modulation mode		CW, 270 Hz, 1 kHz, 2 kHz	CW, 270 Hz, 1 kHz, 2 kHz						
	Averaging		1, 10, 50, 100 times							
	Data save		100 data per file (up to 1000 files)							
	Data logging		Logging intervals: 0.5, 1, 2, 5, 10 sec., Number of data: 10 to 1000 data							
	Optical connec	tor	Universal Adapter: SC, FC, Ferrule Adapter: \$\phi1.25\$							
	Wavelength		- 650 ±20 nm							
	Optical output	oower	3 dBm (Peak)							
/LS)	Modulation mo	CWDM mode: 1270 to 1610 nm (20 nm steps)	lz)							
	Optical connec	tor	-	- 2.5 mm ferrule type						
	Laser class		- Class 3R							
imensions			Approx. 47 mm (W) × 87 r	mm (H) × 29 mm (D) (excluding	projections)		•			
Veight			Approx. 140 g							

<sup>\*18 1300</sup> to 1600 nm \*19 1310 nm

#### General specifications

	Specifications				
Operating temperature	-10 to 50°C (0 to 40°C when AC adapter is being used. 0 to 35°C when the battery is be charged)				
	-20 to 60°C				
Humidity	0 to 90% RH (20 to 90% with 739871 AC adapter, non-condensing)				
Altitude	4000 m				
ents	100 to 240VAC, 50/60Hz (AC adapter)				
Туре	Lithium-ion				
Operating time*21	15 hours (Telcordia GR-196-CORE Issue2 2010), 10 hours '22 (Continuous measurement)				
Recharge time*21	6 hours				
Emissions	EN 61326-1 Class A, EN 55011 Class A Group1				
Immunity	EN 61326-1 Table2				
	EN 61010-1				
Laser	IEC 60825-1 Class 1M <sup>*25</sup> /Class 3R <sup>*24</sup> , <sup>*26</sup> , FDA 21CFR1040.10 <sup>*27</sup>				
gulation standard *23	EN50581				
	Altitude  Ints  Type Operating time*21 Recharge time*21 Emissions Immunity  Laser				

\*21 Typical
\*22 Power save mode, without an option module

\*23 AQ7280 OTDR mainframe together with an OTDR unit and an OPM&VLS module.
\*24 1310 nm of AQ7284A, AQ7285A, AQ7284H and AQ7283K OTDR units, 850 nm of AQ7282M OTDR unit, and the visible light sources

\*25 CLASS 1M (IEC 60825-1)



\*26 CLASS 3R (IEC 60825-1)



\*27 21CFR1040.10 Complies with 21 CFR 1040.10 and 1040.11 except for deviations pursuant to Laser Notice No.50, dated June 24, 2007

<sup>120</sup> Input power: 100 µW (-10 dBm), CW, 1310 ±20 nm, Spectral width: ≤10 nm, SM (ITU-T G.652), FC/PC, Wavelength setting: Measured wavelength ±0.5 nm, excluding a secular change of equipment (add 1% one year after calibration)

# **Ordering Information**

## Models and suffix codes

#### **OTDR Mainframe**

Models	Suffi	x code	s			Descriptions
AQ7280						AQ7280 OTDR Mainframe
Language	-HJ					Japanese/English
	-HE					English (Multi language)
	-HM					Chinese
	-HC					Chinese/English
	-HK					Korean/English
	-HR					Russian/English
Options		/MNT				Monitoring function
			/SMP			Smart Mapper function
		_		/LAN		Ethernet
					/SB	Shoulder Belt

Standard accessories; Battery pack, hand belt, user's manual (CD-ROM), operation guide

#### AC adapter (Not included in AQ7280, Please order separately.)

AC adapter (Not included in AQ7280. Please order separately.)						
Models	Suffix codes	Descriptions				
739871		AC Adapter (for outside the US and EU)*				
Power cord	-D	UL/CSA standard				
	-F	VDE standard				
	-R	AS standard				
	-Q	BS standard				
	-H	GB standard				
	-P	KC standard				
	-T	BSMI standard				
	-N	NBR standard				

<sup>\*</sup> For the US and EU, please consult with our sales representatives.

#### OTDR units

Models	Suffix co	des	Descriptions
AQ7282A			2WL 1310/1550 nm 38/36 dB
AQ7283A			2WL 1310/1550 nm 42/40 dB
AQ7284A			2WL 1310/1550 nm 46/45 dB
AQ7285A			2WL 1310/1550 nm 50/50 dB
AQ7283F			3WL 1310/1550,1650 nm 42/40, 40 dB (1650 nm port is equipped with a built-in filter)
AQ7283H			3WL 1310/1550/1625 nm 42/40/39 dB
AQ7284H			3WL 1310/1550/1625 nm 46/45/44 dB
AQ7283K			4WL 1310/1490/1550/1625 nm 42/38/40/40 dB
AQ7282M			2WL 850/1300 nm (MM) 25/27 dB
Optical	-USC		Universal Adapter (SC)
connector	-UFC		Universal Adapter (FC)
	-ULC		Universal Adapter (LC)
	-ASC		Universal Adapter (SC Angled-PC)*1
	-NUA		No universal adapter
Options	/PC		Power Checker <sup>-2</sup>
		/SLS	Stabilized Light Source*1

<sup>\*1</sup> Not applicable to AQ7282M

#### **OPM/VLS** modules

Models	Suffix codes	Descriptions
AQ2780		OPM Module
AQ2781		High Power OPM Module
AQ2780V		OPM & VLS Module
AQ2781V		High Power OPM & VLS Module
Optical	-SCC	Universal Adapter (SC)
connector	-FCC	Universal Adapter (FC)
	-LMC	Ferrule Adapter (\phi1.25)

Models	Suffix codes	Descriptions	
AQ4780		VLS Module	

#### Accessories (Sold separately)

Names	Models	Descriptions
Soft Carring Case	739860	
Battery Pack	739883	
Universal Adapter (SC)	SU2005A-SCC	for OTDR unit
Universal Adapter (FC)	SU2005A-FCC	for OTDR unit
Universal Adapter (LC)	SU2005A-LCC	for OTDR unit
Universal Adapter (SC)	735480-SCC	for OPM module
Universal Adapter (FC)	735480-FCC	for OPM module
Ferrule Adapter (\$1.25)	735481-LMC	for OPM module
Ferrule Adapter (\$\psi 2.5)	735481-SFC	for OPM module
Shoulder Belt	B8070CY	







SU2005A-FCC, SU2005A-SCC, SU2005A-LCC

735480-FCC, 735480-SCC, 735481-LMC

### Application software

Models	Suffix codes	Descriptions
735070		AQ7932 Emulation Software (Ver. 5.01 or later)
	-EN	English
	-JA	Japanese
	-CH	Chinese
	-KO	Korean
735071		AQ7940 Optical Fiber Monitoring Software (Ver. 5.01 or later)
	-HE	English
	-HJ	Japanese

#### Notice

- Before operating the product, read the user's manual thoroughly for proper and safe operation.
- Any company names and product names mentioned in this document are trade names, trademarks or registered trademarks of their respective companies.
- "Typical" or "Typ." in this document means "Typical value", which is for reference, not guaranteed specification.
- Three-year warranty is for the OTDR mainframe, OTDR units, and OPM/VLS modules.





## YOKOGAWA METERS & INSTRUMENTS CORPORATION

Global Sales Dept. / Phone: +81-422-52-6237 Fax: +81-422-52-6462 Email: tm@cs.jp.yokogawa.com

tmi.yokogawa.com

YOKOGAWA CORPORATION OF AMERICA YOKOGAWA EUROPE B.V. YOKOGAWA ENGINEERING ASIA PTE. LTD. Phone: (1)-770-253-7000 Phone: (31)-88-4641000

Phone: (65)-62419933

Fax: (1)-770-254-0928

Fax: (31)-88-4641111 Fax: (65)-62412606

(Ed:02/b) Printed in Japan, 412(KP)

Subject to change without notice.

©2014, Yokogawa Meters & Instruments Corporation

<sup>\*2</sup> Not applicable to AQ7282M and the Port2 of AQ7283F